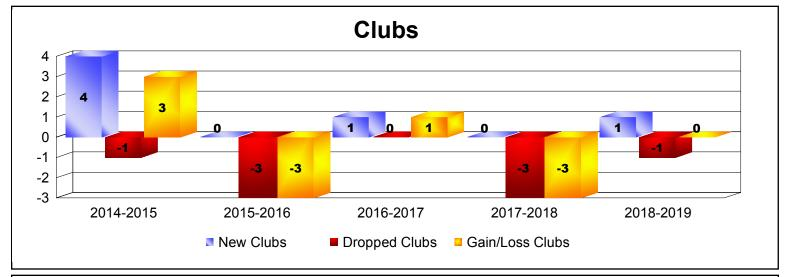
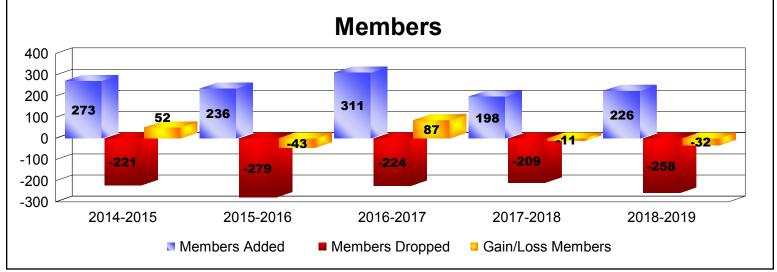
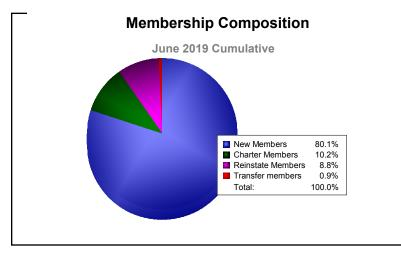
District 21 C

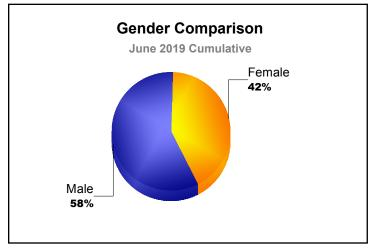
As of June 2019 Cumulative

Year	New Clubs	Dropped Clubs	Gain/ Loss Clubs	New Members	Charter Members	Reinstate Members	Transfer Members	Total Member Added	Total Members Dropped	Gain/ Loss Members
2014-2015	4	-1	3	137	110	12	14	273	-221	52
2015-2016	0	-3	-3	179	22	21	14	236	-279	-43
2016-2017	1	0	1	255	29	8	19	311	-224	87
2017-2018	0	-3	-3	164	8	20	6	198	-209	-11
2018-2019	1	-1	0	181	23	20	2	226	-258	-32
Average	1	-2	0	183	38	16	11	249	-238	11









MBR0065 Page 1 of 1 10/3/2019 3:07:04PM